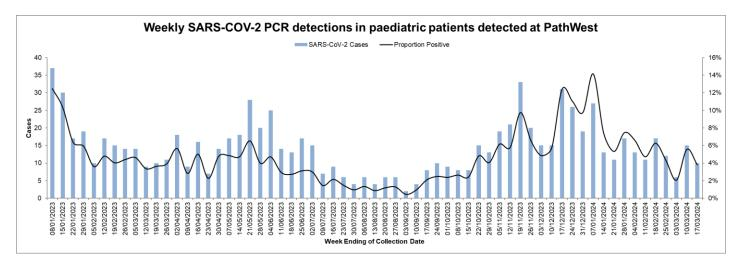


## Paediatric Respiratory Pathogen Report week 11, 11 March – 17 March 2024

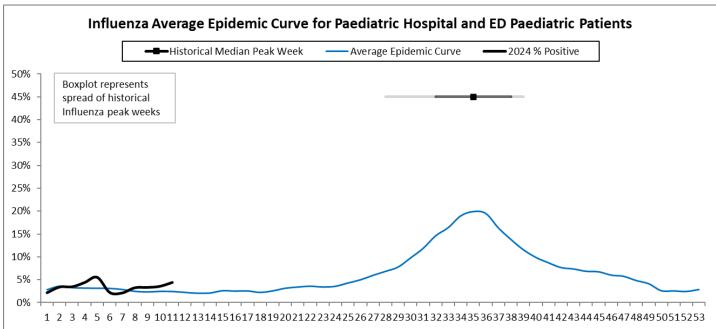
- Pathwest detected 10 cases of SARS-CoV-2 in paediatric patients this week.
- There were 6 paediatric RSV cases detected at PathWest this week. RSV proportion positive is below levels normally seen at this time of year.
- PathWest detected 12 influenza cases in paediatric patients. 6 cases were influenza A/H1, 3 cases were influenza A/H3 and 3 case were influenza B.
- Other common respiratory pathogens detected in paediatric patients this week were parainfluenza (18 cases) Adenovirus (12 cases) and rhinovirus (9 cases).



**Figure 1**: Weekly SARS-CoV-2 detections in hospital attending patients and community paediatric patients. Data is for PCR samples tested by PathWest only.

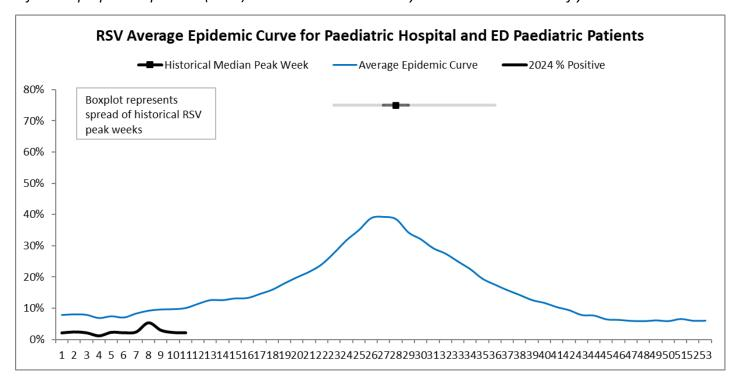
SARS-CoV-2 cases (n=10) and proportion positive (3.8%) decreased in paediatric patients this week.





**Figure 2**: The current season plotted against the Paediatric Influenza Average Epidemic Curve. The average epidemic curve was constructed by averaging historic WA seasons using PathWest data from 2007-2019. Data represents all WA hospitalised, and ED paediatric patients tested by PathWest.

Influenza proportion positive (4.4%) is above levels historically observed at this time of year.



**Figure 3**: The current season plotted against the Paediatric RSV Average Epidemic Curve. The average epidemic curve was constructed by averaging historic WA seasons using PathWest data from 2007-2019. Data represents all WA hospitalised, and ED paediatric patients tested by PathWest.

RSV proportion positive (2.2%) is below levels historically seen at this time of the year.



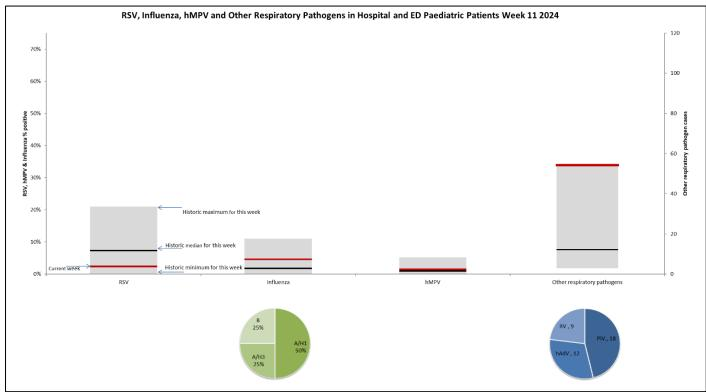
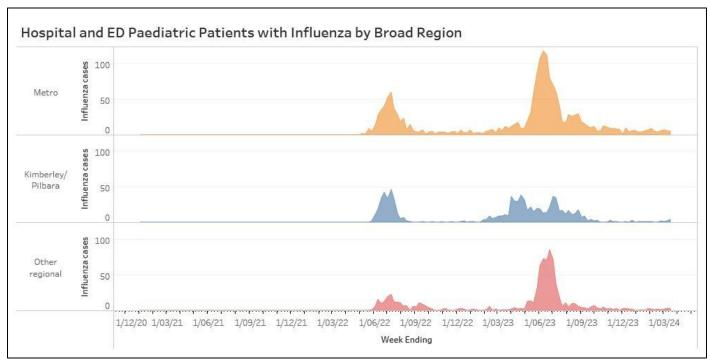


Figure 4: Proportion positive (RSV, hMPV & influenza) or cases (other respiratory pathogens) for the current week (red line) plotted against the historic range (grey box) and median (black line) for this week. Pie charts represent the breakdown of influenza subtypes and the count of other respiratory pathogens. Data represents hospitalised and ED paediatric patients tested by PathWest. Historic data is for years 2007-2019. Please note: Due to the escalation of rapid PCR testing, the number of influenza and RSV positive samples which do not receive a subtyping test has increased.

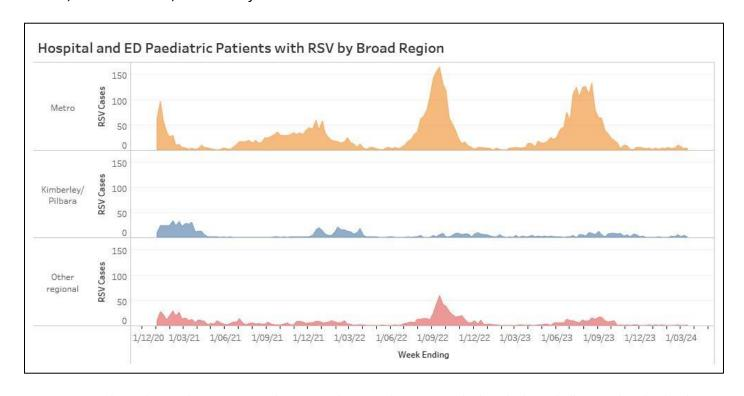
RSV proportion positive (2.2%) is lower than the historical median of 7.0%. Influenza proportion positive (4.4%) is higher than the historic median of 1.5% for this week. Other respiratory viruses mainly, Adenovirus, parainfluenza, and rhinovirus were higher than their historic median levels. Testing for these viruses is currently higher than it has been in previous years.





**Figure 5:** Hospital attending paediatric patients with influenza in Perth metropolitan region, in both Kimberley and Pilbara combined and in the remaining regions combined.

Of the 11 paediatric influenza cases, 5 were from the Metro area, there were 2 from each of the Kimberley, Pilbara, and Southwest, and 1 was from the Midwest.



**Figure 6:** Hospital attending paediatric patients with RSV in Perth metropolitan region, in both Kimberley and Pilbara combined and in the remaining regions combined.

Of the 6 paediatric RSV cases, 4 were from the Metro area and there was 1 from each of the Pilbara and Southwest.



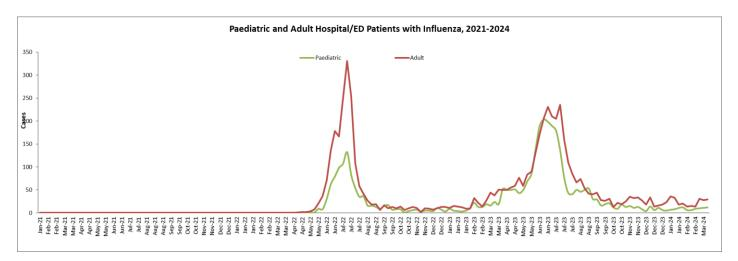


Figure 7: Paediatric and adult hospital attending patients with influenza, 2019-2024.

There were 12 children and 29 adults with influenza who attended a hospital.

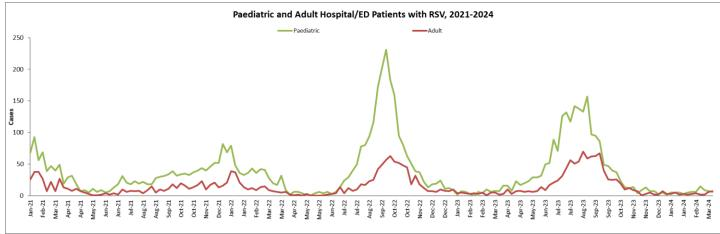


Figure 8: Paediatric and adult hospital attending patients with RSV, 2019-2024.

There were 6 children and 7 adults with RSV who attended a hospital.