

Virus WAtch

Week ending 11 February 2024

Key points

Influenza and influenza-like illnesses (ILI)

- In the past week, indicators of ILI activity remained in the lower range of values usually reported at this time of year, and influenza notifications to the Department of Health decreased.
- Respiratory syncytial virus (RSV) notifications remained stable in the past week.
- Total non-influenza respiratory virus detections at PathWest Laboratory Medicine (PathWest) increased in the past week.
- COVID-19 notifications increased to 257 cases in the past week. See <u>COVID-19 Weekly</u> <u>surveillance report (health.wa.gov.au)</u>

Gastroenteritis

- The rate of gastroenteritis presentations to sentinel GPs decreased in the past week and the number of presentations to EDs decreased and remained in the lower range of values usually reported at this time of year.
- Rotavirus notifications to the Department of Health and norovirus detections at PathWest remained stable in the past week.

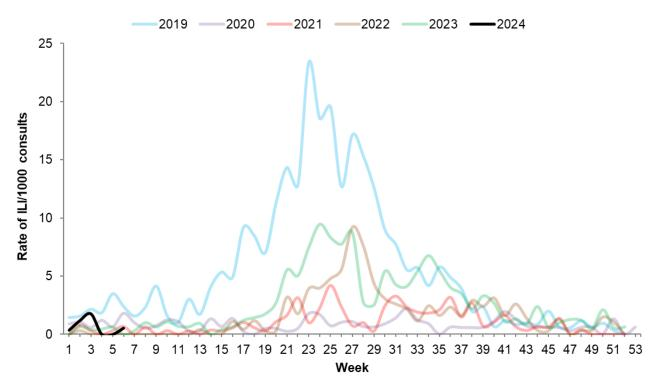
Other vaccine-preventable diseases

- **Chickenpox and shingles**: In the past week, there were no chickenpox presentations to sentinel GPs and the rate of shingles presentations decreased. Chickenpox presentations to EDs decreased below the baseline and shingles presentations remained stable.
- **Measles**: No measles cases were notified in the past week.
- Mumps: No mumps cases were notified in the past week.
- Rubella: No rubella cases were notified in the past week.
- Invasive meningococcal disease (IMD): No IMD cases were notified in the past week.

Influenza and influenza-like illnesses (ILI)

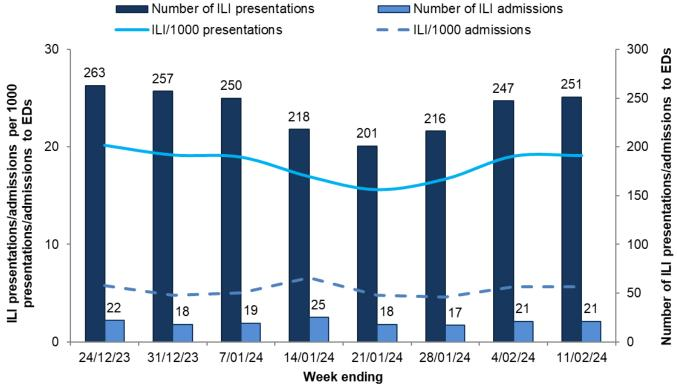
The rate of ILI presentations to sentinel GPs increased slightly but remained in the lower range of values usually reported at this time of year (Figure 1).

Figure 1. Rate of ILI per 1000 consultations at sentinel GPs (Australian Sentinel Practices Research Network) in WA by week, 2019 to 2024 YTD



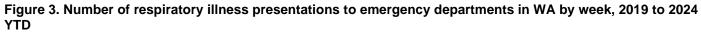
The rate of ILI-related presentations and admissions to EDs remained stable in the past week (Figure 2).

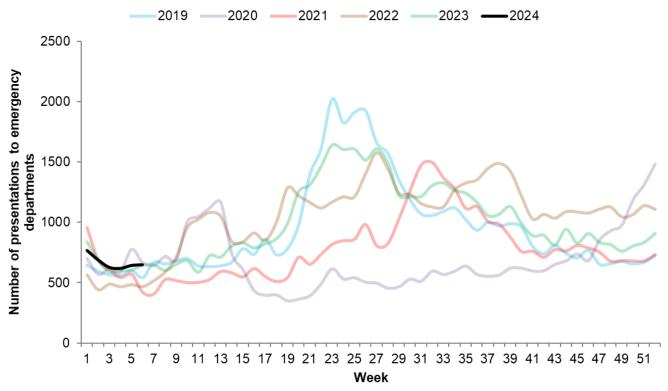




Note: This graph is a count of current EDIS data using the ICD codes B34.9 and J06.9, which are consistent with a clinical presentation of influenza-like illness. This data may differ from that presented in the Winter Respiratory Illness Report provided by the Information and System Performance Directorate, DoH.

The number of respiratory illness presentations to EDs were comparable to the previous week and remained in the mid-range of values usually reported at this time of year (Figure 3).

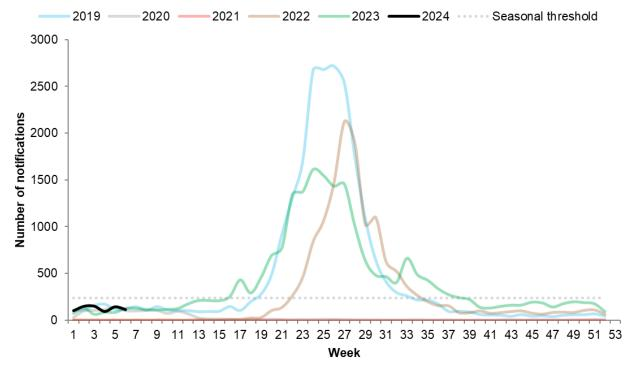




Note: This graph is a count of current EDIS data using the ICD codes B34.9, H66.9, J00, J06.9, J09.0, J10.0, J10.1, J10.8, J11.0, J11.1, J11.8, J12.9, J18.0, J18.1, J18.8, J18.9, J20.9, J21.9, J22, J40, J44.0, J44.1, J44.9, J45.9, J46.0, J98.8, J98.9, R05 and COVID-19 code U07.1, which are consistent with a clinical presentation of all respiratory-like illness. This data is different to Figure 3 but similar to that presented in the Winter Respiratory Illness Report provided by the Information and System Performance Directorate, DoH.

In the past week the number of influenza cases notified to the Department of Health decreased by 22% to 112 cases and remained below the seasonal threshold. (Figure 4).

Figure 4. Number of influenza notifications in WA by week, 2019 to 2024 YTD



Note: This graph is a count of all influenza notifications by week of receipt by the DoH, WA (through WANIDD) to the end of the current reporting week. The seasonal threshold defines a value above which may indicate seasonal influenza activity. The threshold value is calculated based on analysis of inter-seasonal influenza data from 2016 to 2019 and 2023.

The influenza PCR test positivity decreased to 1.9% (19 detections) at PathWest in the last week. (Figure 8).

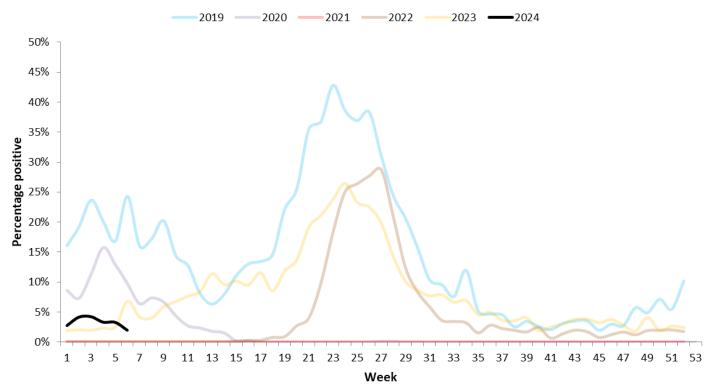
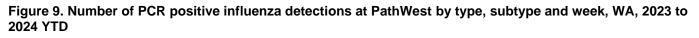
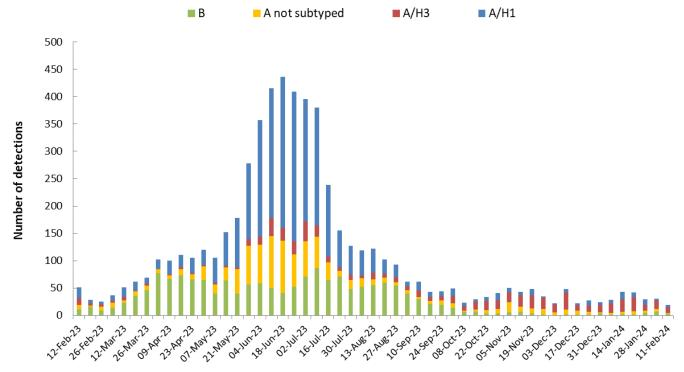


Figure 8. Proportion of PCR positive influenza detections at PathWest by week, WA, 2019 to 2024 YTD

Note: This graph is a count of all WA samples reported by PathWest, excluding samples referred by other private laboratories for influenza subtyping.

PathWest reported 19 influenza detections in the past week, which included 4 A/H1, 11 A/H3, 1 influenza A not yet subtyped and 3 influenza B (Figure 9).

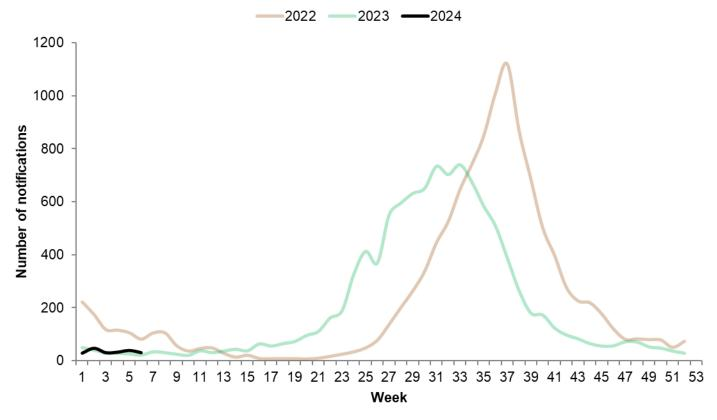




Note: The graph is a summary of all WA samples positive for influenza reported at PathWest, excluding samples referred by other private laboratories for influenza subtyping. These samples were tested using a rapid testing method that does not determine the influenza subtype (i.e., influenza A/H3N2 or A/H1N1)

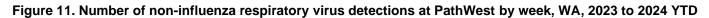
In the past week, 30 respiratory syncytial virus (RSV) cases were notified in WA, which was comparable to the previous week (Figure 10).

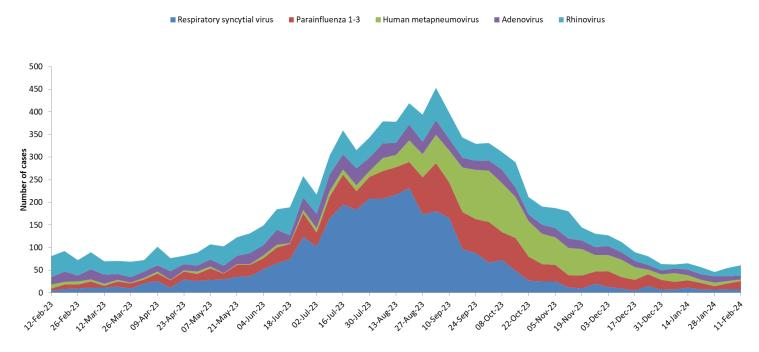




Note: Respiratory syncytial virus (RSV) was made a notifiable infectious disease in WA in July 2021. This graph is a count of all RSV by week of onset by the DoH, WA (through WANIDD) to the end of the current reporting week.

Non-influenza respiratory virus detections at PathWest increased in the past week (Figure 11). The most common non-influenza respiratory virus detected was rhinovirus (23 cases).





Note: This graph is a count of all WA samples positive for a common respiratory virus other than influenza reported by PathWest.

In the past week, 257 COVID-19 PCR positive cases were notified in WA, an increase of 12.7% in comparison to the previous week. (Figure 12).

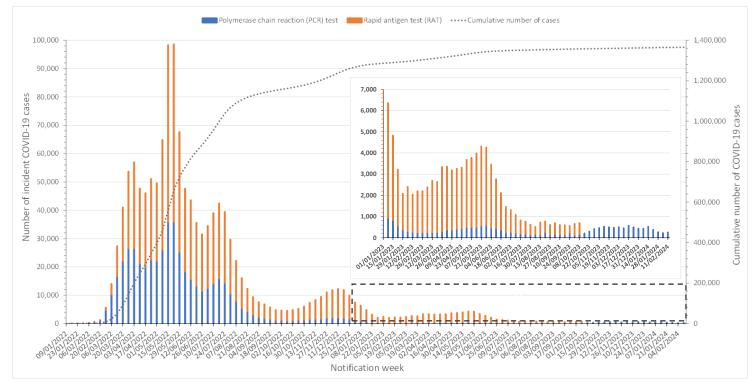


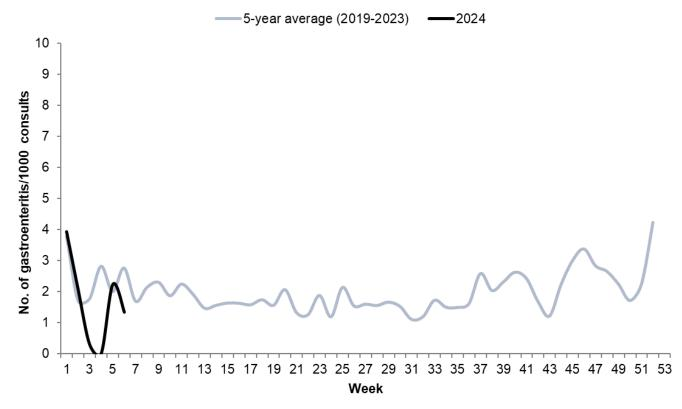
Figure 12. Number of COVID-19 cases in WA by test type and notification date, 2022 to 2024 YTD

Notes: Data sourced from Public Health Operations COVID-19 Unified System (PHOCUS); Notification date is to the 6pm reporting period From 9th October 2023, COVID-19 cases detected by Rapid Antigen Test (RAT) were no longer counted due to the closure of the online RAT registration system

Gastroenteritis

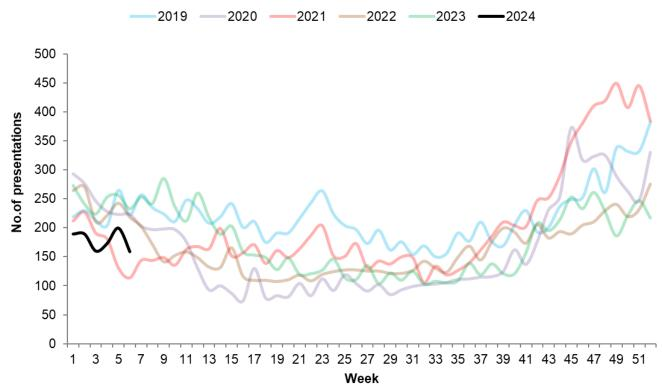
The rate of gastroenteritis presentations to sentinel GPs decreased below the baseline level in the past week (Figure 14).

Figure 14. Number of gastroenteritis presentations per 1000 consultations at sentinel GPs (Australian Sentinel Practices Research Network) in WA by week, 2019 to 2024 YTD



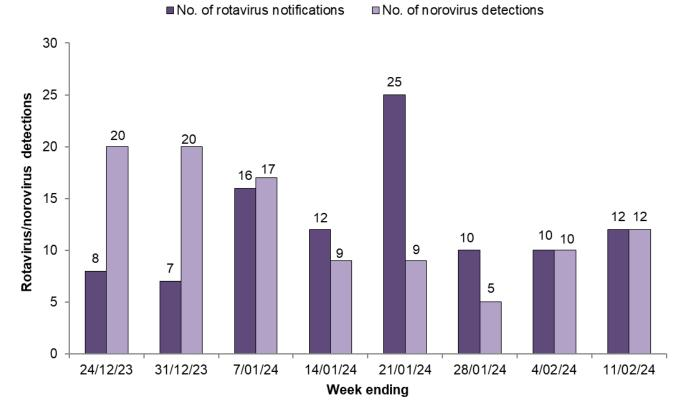
Gastroenteritis presentations at EDs decreased in the past week and were in the lower range of values usually reported at this time of year (Figure 15).

Figure 15. Number of gastroenteritis presentations to Emergency Departments in WA by week, 2019 to 2024 YTD



In the past week, statewide rotavirus notifications to the Department of Health and norovirus detections at PathWest remained stable (Figure 16).

Figure 16. Number of rotavirus notifications to the Department of Health and norovirus detections at PathWest in the past eight weeks

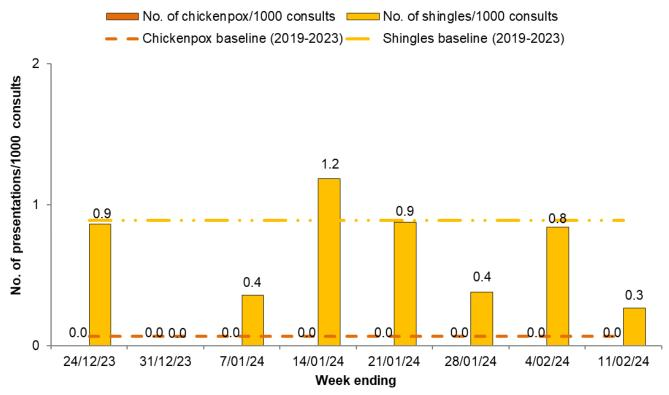


Note: Rotavirus notifications reported to the Department of Health include detections from all WA pathology laboratories. Norovirus detections are from PathWest only.

Viral rashes

There were no chickenpox presentations to sentinel GPs in the past week and the rate of shingles presentations decreased (Figure 17).

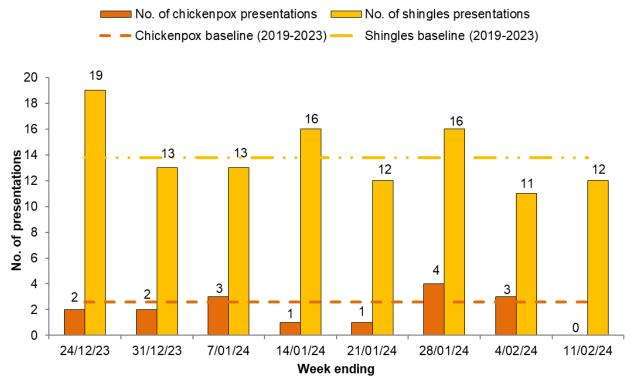
Figure 17. Number of varicella-zoster presentations per 1000 consultations at sentinel GPs (Australian Sentinel Practices Research Network) in WA in the past eight weeks



Note: Baseline levels for chickenpox and shingles presentations to WA ASPREN GPs per thousand consultations were calculated using the mean of weekly WA ASPREN data from week 1, 2019 to week 52, 2023.

The number of shingles presentations to EDs were comparable to the previous week, while the number of chickenpox presentations decreased below the baseline (Figure 18).

Figure 18. Number of varicella-zoster presentations to Emergency Departments in WA in the past eight weeks



Note: Baseline levels for varicella-zoster virus presentations to Emergency Departments in WA were calculated using the mean of weekly EDIS data from week 1, 2019 to week 52, 2023.

Report Notes

Virus WAtch is a weekly electronic publication by the Communicable Disease Control Directorate (CDCD) and key collaborators. It provides a brief summary of general practice and hospital emergency department sentinel surveillance data on influenza-like illness, gastroenteritis, and varicella-zoster disease, together with relevant laboratory information, to alert health care workers in WA about important circulating viruses. All figures and data were accurate at time of publication, but subject to change. Please note that the influenza and ILI surveillance systems in Western Australia (WA) have been impacted by the COVID-19 pandemic. Therefore, respiratory viral activity should be interpreted with caution and take into account the effects of changes in health seeking behaviour including accessing alternate health services such as telehealth, focused testing for COVID-19 at COVID-19 clinics or specific acute respiratory infection clinics, increased testing for other respiratory viruses and the impact of international border closures. The data collections used to create this publication include:

- Sentinel general practice (GP) data collected by WA members of the Australian Sentinel Practices Research Network (ASPREN).
- Emergency Department (ED) data provided by the Emergency Department Information System (EDIS), which currently incorporates data from the following hospitals: Fiona Stanley Hospital, Sir Charles Gardiner Hospital, Royal Perth Hospital, Perth Children's Hospital, King Edward Memorial Hospital, St John of God Midland, Bunbury Hospital, Armadale Hospital, Joondalup Health Campus, and Rockingham General Hospital.
- Disease notification data are sourced from the Western Australian Notifiable Infectious Diseases Database (WANIDD). These data are received by CDCD, WA Department of Health from medical providers and public or private laboratories in WA. Hospitalisation data are included in the report during the influenza season.
- Viral laboratory data obtained from PathWest laboratories at QEII Medical Centre, as well as via notification data sent by all WA laboratories to CDCD, WA Department of Health.
- As of 1 January 2022, the definition of a confirmed influenza case has changed to remove 'Single high titre by CFT or HAI to influenza virus' from the list of <u>laboratory definitive evidence</u>.
- As of March 2022, this report includes COVID-19 cases diagnosed by Polymerase Chain Reaction (PCR) test and Rapid Antigen Test (RAT) sourced from Public Health Operations COVID-19 Unified System (PHOCUS).
- From 9 October 2023, it is no longer a requirement to register positive COVID-19 rapid antigen test (RAT) results to the WA Department of Health. Therefore, probable COVID-19 cases diagnosed by RAT will not be reported from that date.
- From 14 January 2024, the methodology for calculating the influenza seasonal threshold has changed. The threshold value is calculated based on analysis of inter-seasonal influenza data from 2016 to 2019 and 2023.
- Current and archived issues of Virus Watch http://ww2.health.wa.gov.au/Articles/F_I/Infectious-disease-data/Virus-WAtch.

This document can be made available in alternative formats on request for a person with disability.

© Department of Health 2024

Copyright to this material is vested in the State of Western Australia unless otherwise indicated. Apart from any fair dealing for the purposes of private study, research, criticism, or review, as permitted under the provisions of the *Copyright Act 1968*, no part may be reproduced or re-used for any purposes whatsoever without written permission of the State of Western Australia.